

ABN 15 055 964 380 t 61 7 3109 6000 www.gwagroup.com.au

Building 3B 188 Holt Street Pinkenba QLD 4008

GPO Box 1411 Brisbane QLD 4001

28 October 2022

ASX Release

2022 Annual General Meeting

In accordance with ASX Listing Rule 3.13.3, GWA Group Limited (**GWA**) attaches the Chairman's and Managing Director's address to be delivered at GWA's 2022 Annual General Meeting at 10.30 am today in Brisbane.

The release of this announcement was authorised by the GWA Board.

Yours faithfully

Ernie Lagis

E. Lagis Company Secretary and General Counsel





CAROMA

METHVEN

dorf

28 October 2022



Agenda

- Financial Statements
- Chairman's Address
- CEO Address
- | Formal Business
- 05 Close







01 Financial Statements

Financial statements for the year ended 30 June 2022





Chairman's Address









Pleasing result in light of challenging economic conditions

• Improved financial performance FY22 vs FY21

- Revenue up 3.2%; Normalised EBIT up 9.3%; EBIT margin up 100 bps
- Balance sheet remains solid
 - 8.0 cents per share fully franked final dividend (full year dividend to 15.0c per share) up 20% on FY21
- Cash flow impacted by an increase in working capital and significant items
 - Proactive investment in inventory to manage supply chain challenges and to ensure product availability
 - ERP/CRM implementation costs and costs associated with closure of China sales function

Continued momentum into FY23

- Detached housing completions anticipated to remain robust into FY23
- Commercial segment showing signs of increased activity with GWA order bank up 16.1% YoY

• Disciplined execution of strategy

Progress with key initiatives



Ongoing commitment to sustainability

• GWA's approach to sustainability continues to be based around two central objectives

- Operating in a sustainable manner across our business by managing our resources as efficiently as possible and by acting in a socially responsible manner
- Providing leading-edge products and systems that contribute to sustainability by making life better through sustainable water-saving solutions for the built environment

Key Sustainability FY22 highlights

- Significant reduction in Total Injury Frequency Rate (TIFR) in FY22
- Caroma Smart Command® products have accumulated estimated water savings of 8,623kL and 7,647kg of carbon for our customers in the last two years
- Over 87% of Caroma taps are 5 or 6 Star WELS¹ rated and 95% of Caroma sanitaryware products are 4 Star WELS rated
- GWA has established Sustainable Packaging Guidelines with the aim of eliminating single use plastics in our packaging by 2025

¹ Water Efficiency Labelling and Standards



•



Executive Remuneration

• Remuneration outcomes in FY22

- Implemented change in variable remuneration mix with greater weighting on long-term incentives with continued focus on short-term financial targets and critical non-financial KPIs
- Due to the disciplined response to everchanging market conditions in FY22 and successful execution of key business activities, executives exceeded gateway hurdles and were eligible for STI payments (both financial and personal goals)

• Remuneration framework for FY23

- Executive fixed remuneration remains unchanged from FY22 (excl Supply Chain given strategic importance of this function and increased responsibility of Supply Chain Executive)
- FY23 STI plan maintains Earnings Before Interest and Tax (EBIT) as the single financial target. EBIT is an effective basis for STI financial targets - currently a key metric used in the business and aligned with the Group's strategy
- Board has re-introduced Earnings Per Share (EPS) growth (CAGR over three-year performance period) as a second performance measure for LTI Plan in addition to retaining relative TSR measure





Your Executive

- FY22 was the first full year for our new CEO/MD Urs Meyerhans
- There were several new appointments to the Executive Leadership Team during the year:
 - Chief Financial Officer Calin Scott
 - General Manager, Supply Chain and Innovation Caroline Sunaryo
 - Company Secretary and General Counsel Ernie Lagis
- The ELT was required to navigate through the challenges of Covid which impacted supply chains out of China and elsewhere in the Asia Pacific area
- Additionally we implemented a new ERP/CRM across ANZ
- All of this at a time when detailed action plans were being developed to execute on our agreed strategy
- On behalf of the board I thank Urs and his executive team and all the employees of GWA Group for their efforts





Board Renewal Process

- Continued process to consider Board renewal and appointments
- Board appointed external advisers, Hattonneale, to provide assistance in this process
- Changes to Board in 2022:
 - Peter Birtles retired as Non-Executive Director on 30 June 2022
 - Alison Barrass retires as Non-Executive Director at today's AGM

Each of Peter and Alison made significant contributions to the Board with Peter having been a director since October 2010 and Alison since May 2019. On behalf of shareholders and the board I thank Peter and Alison for their service and wish them all the very best in the future.

- As advised to the market Mr Stephen Roche will join the board as a Non-Executive Director effective after this AGM.
- GWA expects to make at least one further announcement regarding board renewal prior to the end of this year
- The Board will keep shareholders updated on developments as this process is progressed





03 CEO Address



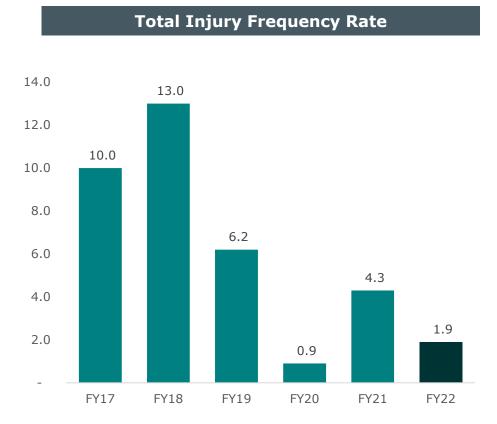




dorf

Improved safety performance

- Reduction in in Total Injury Frequency Rate from 4.3 to 1.9 in FY22
 - Continued risk management
 - Improved reporting
- Proactive COVID safety management
 - Successfully managed changing COVID requirements
 - Transitioned to COVID safe work practices
- Introduction of mental health and wellbeing programs





Normalised EBIT up 9.3% with solid uplift in EBIT margin

| A\$m Normalised ¹ | FY22 | FY21 | % Change |
|------------------------------|-------|-------|----------|
| Revenue | 418.7 | 405.7 | 3.2% |
| EBITDA | 94.6 | 88.4 | 7.0% |
| EBIT | 74.8 | 68.5 | 9.3% |
| NPAT | 47.3 | 42.3 | 11.7% |
| EBIT Margin % | 17.9% | 16.9% | 1.0pp |
| ROFE % | 17.7% | 16.2% | 1.5pp |
| EPS | 17.8c | 16.0c | 1.8c |

| Significant Items | FY22 | FY21 | % Change |
|-------------------|--------|-------|----------|
| Pre Tax | (15.2) | (9.5) | nm |
| Post Tax | (12.1) | (7.3) | nm |

| A\$m Reported | FY22 | FY21 | % Change |
|-------------------|-------|-------|----------|
| Revenue | 418.7 | 405.7 | 3.2% |
| EBITDA | 80.2 | 78.9 | 1.7% |
| EBIT ² | 59.7 | 59.0 | 1.2% |
| NPAT ³ | 35.2 | 35.1 | 0.4% |
| EBIT Margin % | 14.3% | 14.5% | -0.3pp |
| ROFE % | 14.1% | 14.0% | 0.1pp |
| EPS | 13.3c | 13.3c | 0.0c |
| Dividend / share | 15.0c | 12.5c | 2.5c |

- Improved Group Revenue driven by:
 - Australian performance up 7% PcP, offset by
 - Decline in New Zealand (Covid related impact) down 17% PcP
 - International markets, UK performed well, offset by weakness in China (adoption of 'Dynamic' zero covid policy)
- Normalised EBIT up 9% reflects Australian market rebound coupled with strong cost control
- Normalised EBIT margin 17.9% up from 16.9% in FY21
- Normalised Effective tax rate 30%
- Reported EBIT includes \$15.2m (pre-tax) significant items relating to the ERP/CRM⁴ (\$10.3m) project and closure of China sales function (\$4.9m)

 $^{\mbox{\scriptsize 1}}$ Normalised is before \$(12.1)m in significant items (after tax).

² Group Reported EBIT does not equal Group Normalised EBIT plus Significant Items (Pre Tax) in FY22 due to rounding.

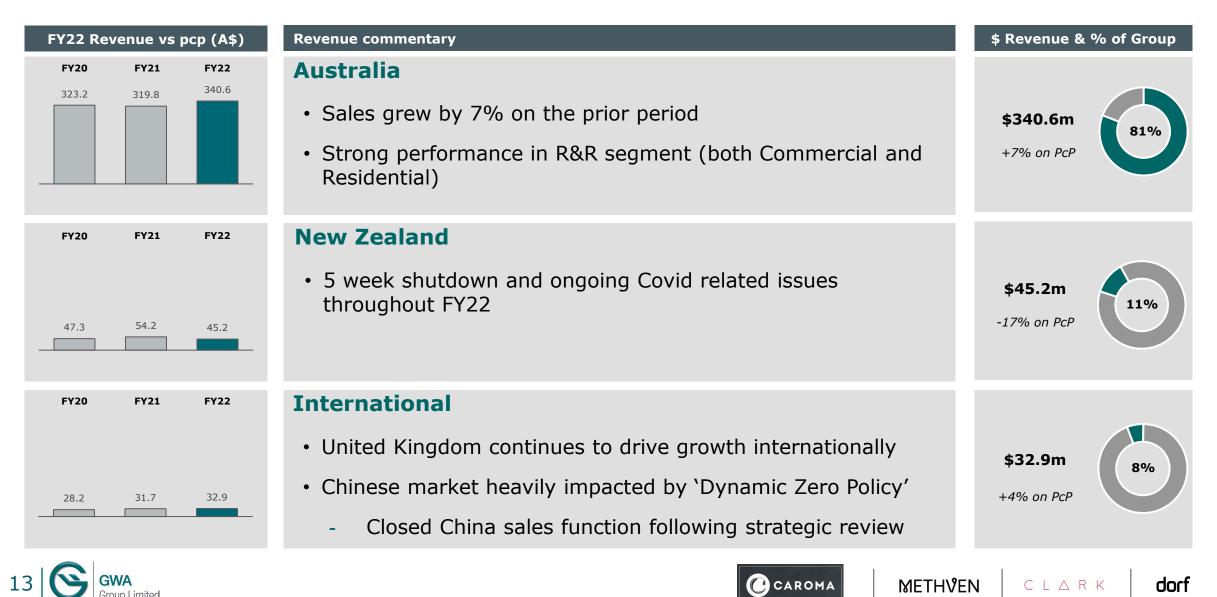
³ Group Reported NPAT does not equal Group Normalised NPAT plus Significant Items (Post Tax) in FY21 due to rounding.

⁴ Enterprise Resource Planning/Customer Relationship Management – reported in Significant items.

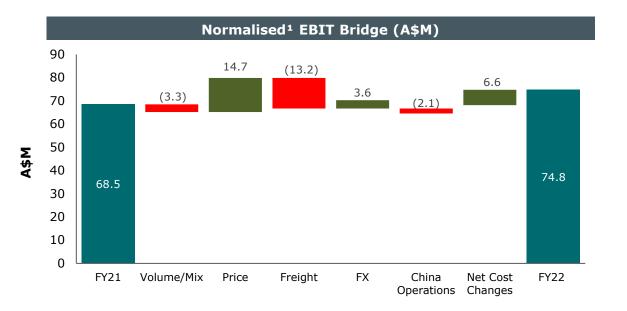




Group revenue improved by +3% vs. FY21



Price rises enable effective mitigation of supply chain disruptions



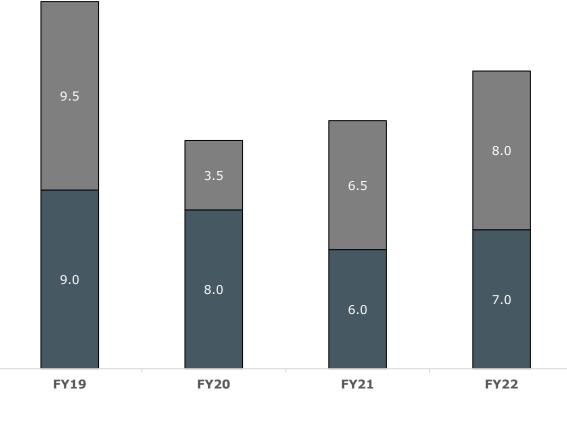
¹ Normalised is before \$(15.2)m in significant items (pre tax)



- Volume/Mix: reflects negative impact of COVID-19 on volumes, particularly in international markets partially offset by favourable sales mix in Australia
- **Price:** Price increase ~3% implemented from July 2021 and ~4% from December 2021 (Australia only)
- FX: favourable AUD vs. USD on purchases FY22 ~72c vs. FY21 ~69c
- **Freight:** cost pressures driven by global supply chain disruptions
- China: sales function closed in June following strategic review
- Net cost changes:
 - product cost inflation offset by:
 - supply chain savings
 - timing of A&P spend
 - vacancies and disciplined cost control



FY22 full year dividend increased by 20% from FY21



Final ordinary

Interim ordinary

- Final dividend of 8.0 cents per share fully franked represents an increase of 23% vs FY21
- This brings the FY22 full year dividend to 15.0 cents per share fully franked, an increase of 20% vs FY21
- FY19 reported results included profit of \$50.8m from the sale of Doors & Access Systems
- Refocussed business from FY20 delivering continued growth in fully franked dividends



Good progress with key strategic initiatives



We are one team | We are Customer focused | We care for each other

Win the Plumber

.

Increased engagement with ANZ plumbers

Innovate through design & partnership

- 5 year NPD roadmap completed
- SKU reviews completed

Customer experience

- Customer journey mapping completed
- Brand and Customer Value proposition defined

Digital

- Virtual tools launched
- ERP/CRM phase 1 implemented in H2



How we win the Plumber

Connect, deepen and leverage plumbing industry relationships

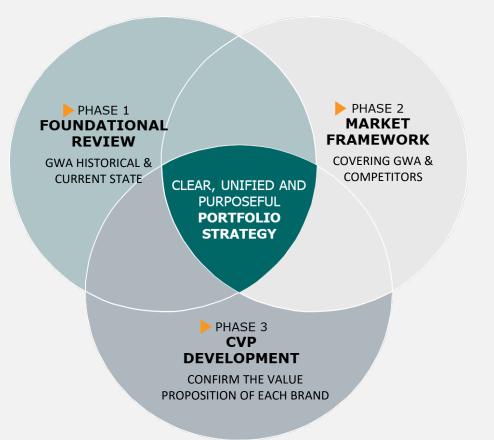
| Provide Technical Services & Support | Plumber's Centre of Excellence Technical Services Digital solutions through Plumber's Hub |
|---|---|
| Own Plumber Training & Education | Apprentice Training Program Industry Endorsed Plumber CPD Program Caroma Accredited Installer |
| Establish Loyalty Programs | Loyalty Program for Plumbers Invitation-only CARC program |
| Easy to Install and Use Products | Insights capture diverse plumber needs Plumber collaboration drives GWA's NPD & Innovation |





Defining a compelling brand and customer value proposition

• 3 phases of research conducted



WE CONFIRMED OUR MARKET LEADER POSITION

Caroma is the **#1 most well known brand** across ANZ markets.

Methven is known for its **innovation & expertise** in showering technology

GWA portfolio of brands are all in the **Top 10 best known brands** in the ANZ market.

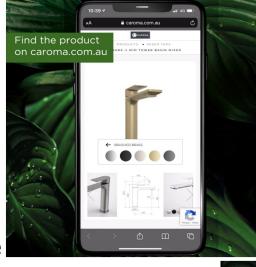




Digital

- Digital tools for customer implemented on caroma.com.au
 - Virtual reality & augmented reality
 - 3D planning tools
 - Virtual tour of flagship store in Alexandria, NSW
- Digital engagement of products allows customers the convenience of engaging within the comfort of their own home











ERP implementation update

- Implementation of ERP/CRM across ANZ
- Short term impact on customers planned to be fully resolved in H1, FY23
- Next steps Ongoing focus on internal efficiencies and customer experience

Next Steps

Enhancing customer Improving internal Building resilience efficiency experience Data continuity and Improving customer Helping better manage leveraging data for touchpoints with more cost, time and quality greater insights across accurate data and across the business. customer experience and information availability. productivity gains.



 $C L \triangle R K$

dorf

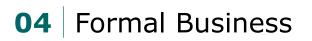




METHVEN

FY23 outlook

| Key focus | FY23 commentary |
|---|---|
| Trading Update 1QFY23 No material change to end markets since FY22 result | Solid start to FY23 – 1QF23 Group revenue up 8.0%vs PcP Australia sales up 7% NZ sales up 24% (reflects 5 week shutdown in PcP) UK sales down 3% |
| Continued operational discipline Initiatives to manage headwinds | Pricing - average price increase of 5% implemented across ANZ effective 1 July 2022 F/X - continue to monitor FX and implement mitigation strategies for a materially weaker A\$ in H2 - 67% hedged at US\$0.72 at 30 September 2022 Supply Chain - continue to actively manage inventory levels to meet demand |
| Strategy <i>Continued clear focus on</i> <i>execution</i> | Continued focus on our 4 strategic growth pillars; and Implementing strategic foundations in support of the growth initiatives |
| 21 SGWA Group Limited | C L A R K dorf |









Poll

Resolutions 1-3:

Re-election of directors:

- Mr Stephen Goddard; and
- Mr John Mulcahy.

Election of:

• Mr Richard Thornton.

Resolution 4:

Adoption of the Remuneration Report for the year ended 30 June 2022.

Resolution 5:

Approval of the issue of Performance Rights to the Managing Director & CEO, Mr Urs Meyerhans.







CAROMA

METHVEN

dorf

28 October 2022

